RS232 Printer Module (SCM-PM)





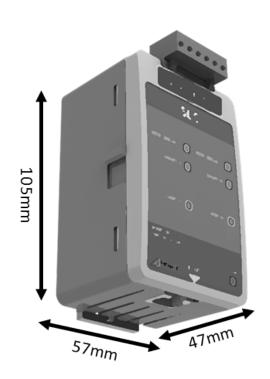
Description

The plug-in RS232 module will give a Smart Connect Multiloop panel the ability to interface the RS232 serial equipment and devices. This is most commonly used to connect the Smart Connect Multiloop to an RS232 panel printer, or a desktop printer for real time evetn log printing. The module also has a 5V aux output that is used to provide power to the panel's internal printer.

Features

- Designed to EN54 Part 2
- Use to interface to RS232 devices
- 5V aux output (ofr use with panel printer only)
- Extensive front unit indications
- Quick and easy to install by plugging the RJ45 cable into the module and control panel (cable supplied with Unit)

Dimensions



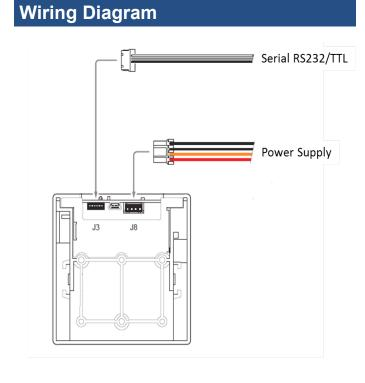
Doc: GLT-294-6-13 Issue: 001 Date: 23/09/2020

2

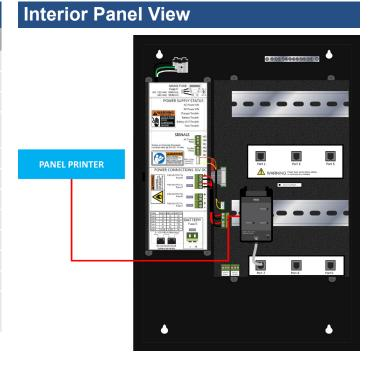


Front Unit Indications LED Indication Trouble (Yellow) RS232 TX (Green) RS232 RX (Green) RS232 RX (Green) Com. (Green) Description Flashing Yellow when a fault on the RS232 circuit is detected Flashing Green when the RS232 is trasmitting information Flashing Green when the RS232 is receiving information Pulses to show communication between the module and the

motherboard



Technical Specification Specification SCM-PM 37-397 Part No. Design Standard TBC **TNC** Approval Communication RS232 Protocol Connection Serial Port **Baud Rate** 9600 Data Bits 8 Parity None Stop Bits **Operating Temperature** 0°C (32°F) to 49°C (120°F) 93% Non-Condensing Max Humidity 105mm x 57mm x 47mm Size (mm) Weight 0.15KG



Doc: GLT-294-6-13 Issue: 001 Date: 23/09/2020